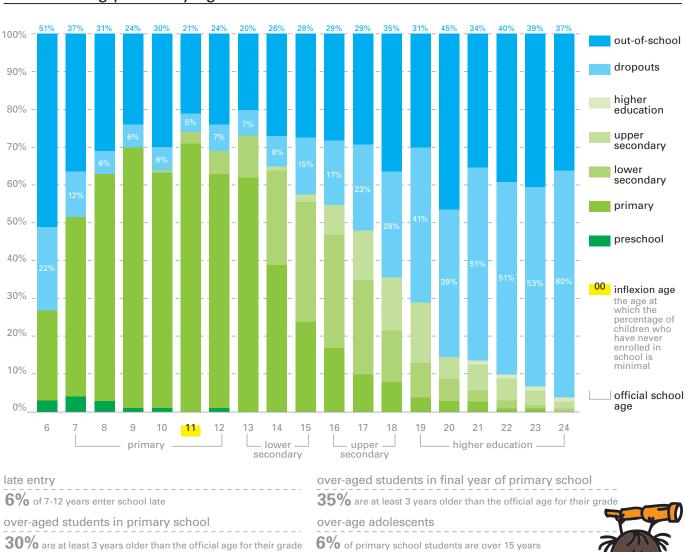
OUT-OF-SCHOOL CHILDREN

GAMBIA

Source: Poverty and Social Impact Analysis (PSIA 2009) – Estimated population (UIS 2009)



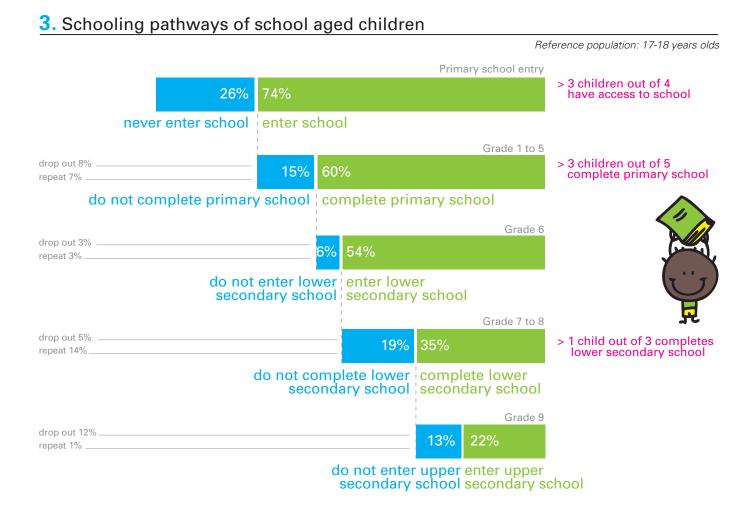
1. Schooling profile by age

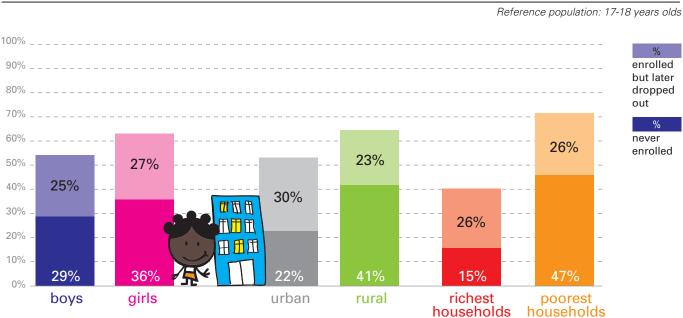
2. The 4 dimensions to consider

number of out-of-school children	92 102	38 029	49 441	21 686
dimensions of exclusion	DE2 children old enough to go to primary school who are not enrolled	DE3 children old enough to go to lower secondary school who are not enrolled	DE4 primary students at risk of dropping out of primary school	DE5 secondary students at risk of dropping out of secondary school
% excluded amongst age reference population	37%	36%	24%	32%
regional average 🗖	38% min 7% - max 70%	34% min 6% - max 73%	37% min 16% - max 61%	38% min 9% - max 63%

_ _ _ country profile

GAMBIA





4. Main factors of school exclusion