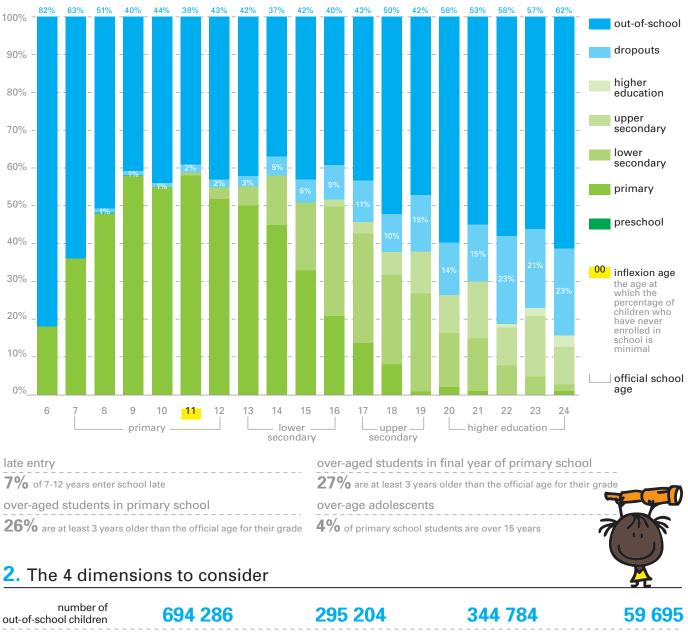
OUT-OF-SCHOOL CHILDREN



Source: Demographic and Health Survey (DHS 2005) - Estimated population (UIS 2005)

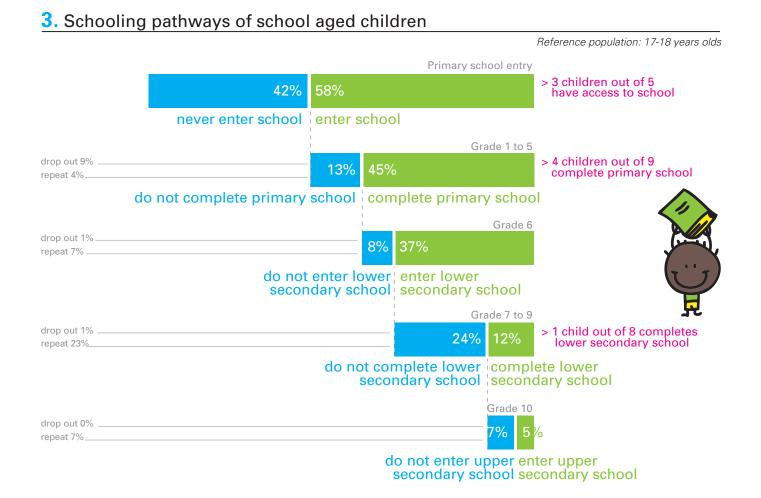
1. Schooling profile by age

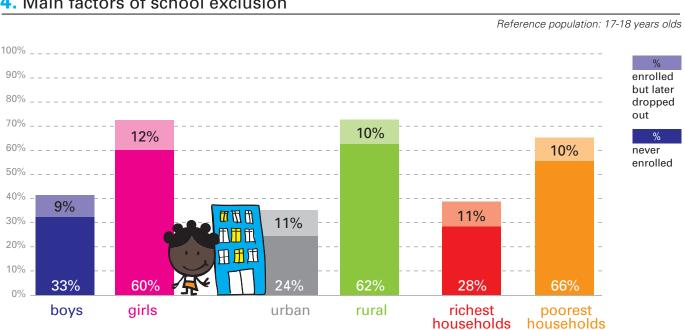


out-of-school children	034 200	233 204	344 / 04	55 055
dimensions of exclusion	DE2	DE3	DE4	DE5
	children old enough to go to primary school who are not enrolled	children old enough to go to lower secondary school who are not enrolled	primary students at risk of dropping out of primary school	secondary students at risk of dropping out of secondary school
% excluded amongst age reference population	49%	36%	2 <mark>9%</mark>	19 <mark>%</mark>
regional average	38% min 7% - max 70%	34% min 6% - max 73%	37% min 16% - max 61%	38% min 9% - max 63%

_ _ _ _ country profile

GUINEA





Main factors of school exclusion

country profile _